## **The all-new California** Brochure



Commercial Vehicles

# **The ideal camper** for every situation

The all-new California will be available in three models: Beach Camper (week 9 2025), Coast, and Ocean. A version for every campervan lover.

WOB NC 33

### Beach, Coast, and Ocean

#### California Beach Camper (week 9 2025)

A five-seater, the Beach Camper is equipped with three individual seats in the rear; the backrests of the two outer rear seats can be folded back completely. This creates two additional sleeping spaces in the living area. It also features an externa 230-volt shore power connection and a compact mini-kitchen which extends from the rear and is shielded by the boot lid.

#### California Ocean

WOB NC 33

Our flagship camper, the California Ocean offers all he features of the Coast and then some. Like the xclusive Mélange Raven sustainable seat fabric vith embroidered details, heated seats, an auxiliary ir heater, satellite navigation system, a large roof towage box, and ambient lighting.

#### California Coast

The four-seater California Coast will feature a redesigned kitchenette on the passenger's side, with cabinets, a sink, a single-ring gas cooker, and a cool box. All in a compact design that allows access to the left sliding door. The extremely stable fold-out bed measures 1,980 x 1,060 mm.

**Redefining** the campervan

Every model of the all-new California will now feature two sliding doors as standard, for versatility and ease of access. A pop-up roof will be standard too, with a window and large opening at the front and two additional side windows with mosquito nets in the bellows. In the rear, you'll find individual seats that can be positioned to your personal preferences, leaving space for additional cargo, like a bike.

WOB NC 33







While nodding stylistically to their iconic heritage, all New California vehicles will now be built on the innovative modular transverse matrix (MQB) platform used on the long Multivan.

This means they will feature the same broad range of driver assist systems, from oncoming vehicle braking to Travel Assist semi-automated driving assistance.

Longer than its predecessor, the all-new California measures 5,173 mm in length (previously 4,904 mm), but at the same height, it remains suitable for most multi-storey car parks.



### **Driving** innovation

The all-new California range will be powered by a turbo diesel (TDI) engine that can be combined with all trim levels and are coupled with a DSG automatic gearbox.

TDI 110 kW (150 PS)

### **The iconic** two-tone paint finish

WOB NC.33

In addition to eleven single-tone finishes, the all-new California will be available in three classic two-tone combinations: Mono Silver/Energetic Orange metallic, Deep Black Pearl/Fontana Red metallic, and Candy White solid/Starlight Blue metallic.


The pop-up roof will be configurable in three colours: Toffee Brown, Glacier Blue, and Basalt Grey. Choose from several different 16-inch, 17-inch, 18-inch, and for the first time 19-inch alloy wheels.

# All new interior architecture

The all-new California has the most spacious interior yet. The California Beach will feature the same modular interior concept as the Multivan.







Light sleepers will benefit from an enhanced blackout system across the range, with removable storage pockets being added for the rear side windows, integrated roller blinds on the sliding doors and boot lid, magnetic shades for the front side windows and a new integrated windscreen shade\*.

\*In the Coast and Ocean models, these are upgraded to new-design thermal shades and an insulated shade respectively.

### **Coast and** Ocean







The Coast and Ocean models also feature an improved kitchenette, finished in a two-tone Platinum Sandwich/ Raven Brushed trim. As well as being far more spaceefficient, it now features a pull-out cool box. The gas cylinder is now much easier to access via a small door in the load compartment.



### Beach Camper (week 9 2025)

Beach Camper has a versatile slide out kitchen module in the rear load area. It includes a single ring gas burner, cutlery drawer and additional storage as well as a 230v power socket. The rear location allows the user be sheltered by the open tailgate.



### Innovative control

Last but certainly not least, the all-new California camper functions can be controlled via the main infotainment display at the front of the vehicle; via the new 5-inch van control unit in the C-pillar of the vehicle; or via the California app\*.

You will be able to access all camping-relevant features via the 5-inch touch display, including fresh water and wastewater levels, interior lighting functions, power supply status, cool box controls, and the auxiliary heater.

Camping mode will deactivate the Coming Home and Leaving Home functions when the vehicle is opened and closed on a campsite. You can even turn off all LED background lighting with a double-tap, like you're in a luxury hotel.





### **Highlight features** of the all-new California

#### Based on the long Multivan

Manual pop-up roof as standard on California Beach Camper; electro-hydraulic pop-up roof as standard on California Coast and Ocean models with bellow in a choice of three colours, new colour: Toffee Brown Blackout blinds as standard Weight reduced awning with lockable housing and integrated crank Bellow with 3 windows and 1 front opening Sliding doors on both sides of the vehicle for added comfort and flexibility in camping and everyday use Previous 2-seater bench is replaced by 2/3 modular single seats Awning available for the left or right side of the vehicle Practical cool box accessible from outside and inside Monitoring and control of the camper functions via 3 touch points: Camper control unit, infotainment system, California app Vehicle height under 2.0 m (even with awning) Drawer compartments underneath the swivel seats in the cockpit and the single seats in the passenger compartment Privacy glazing (65 % light absorbing in the living area) Elimination of gear and handbrake levers for greater freedom of movement and more available space Warm white ambient lighting all-around the roof frame, dimmable via touch control Numerous stowage options Fold-out mini-kitchen in the rear<sup>2</sup>, with 1-burner gas cooker, cutlery drawer and large stowage tray Kitchenette<sup>1</sup> with versatile folding table and 230-V socket for cooking in the open air 45 watt USB charging socket Lower lying surface = 5 cm longer Large luggage compartment Fresh water tank capacity increased by 5 litres

Kitchenette with folding table = standard equipment for California Coast and California Ocean.
 Fold-out mini-kitchen with gas cooker in the rear = standard equipment for California Beach Campe

Welcome to the cockpit

Α

- A Leather-covered multifunction steering wheel with paddles
- B Digital Cockpit Pro

к

a

e E

E

G

0 0

н

10

I

- C Engine starter button ("Keyless Start" keyless comfort start function)
- D Selector lever for dual clutch gearbox DSG (Shift-by-Wire)
- E 25.4 cm (10 inch) colour touch display
- F Buttons for Park Distance Control, air conditioning system, electric sliding doors etc.
- G 2 USB-C ports
- H Compartment with 2 0.5-litre bottle holders
- I 12-volt socket
- J Storage compartment with lid
- K Storage compartment with lid

### California Beach Camper

Exterior features	Driver assistance and safety features	Infotainment and connectivity
65% darkened windows in the passenger compartment	Adaptive Cruise control system	2 USB-C ports at the front, 4 USB
Awning on left side, with white housing	Anti-theft alarm and electronic immobilizer	passenger compartment (45 wat
Black gloss painted trim between the headlights	Central locking system with the "Keyless Start" keyless comfort	8 loudspeakers (passive)
Exterior mirror housings in Glossy Black	start function, with SAFELOCK	App-Connect including App-Conr
Front fog lights	Daytime running lights switch with automatic lightning control	and Android Auto™
Laminated-glass windscreen, heat-insulating and noise damping	Driver Alert System	Digital Cockpit Pro
Manual pop-up roof, with 3 windows and 1 front opening, bellow in Basalt Grey	Driver and front passenger airbags with front passenger airbag deactivation	Radio "Ready 2 Discover" with 25
Sliding door, left and right side, with sliding window	Dynamic headlight range control	screen incl. Streaming & Internet
	Dynamic Road Sign Display	Camping equipment
Interior features	eCall Emergency System	
2 single spats in the year sphin with integral spat holt and	First aid kit, warning triangle and safety vest	230-V inlet with charging feature
3 single seats in the rear cabin with integral seat belt and sleeping mat	"Front Assist" autonomous emergency braking with pedestrian	230-V 3 pin socket in the interior
Air conditioning system with manual control in cab, with auxiliary	and cyclist detection	Camper control unit (in the right
heater for load/passenger compartment	Front and rear parking sensors	Camping table (underneath the b
Height-adjustable swivel seats for driver and front passenger,	Front and rear seat belt warning	(in the tailgate)
with armrests (both sides), lumbar support (power adjustment),	High beam assist	Drawer compartments underneat
drawer compartment, without folding table at the back	Interior rear view mirror, auto dimming	passenger compartment and 2 w
Reading light for front passenger	Leather-covered multifunction steering wheel with paddles	Folding lower bed 1,980mm x 1,3
"Scale Light Grey" decorative inserts	Lane departure warning "Lane Assist"	Fold-out mini-kitchen in the rear
Two-tone fabric seat covers in "Bright Dots" design	LED main headlights with LED daytime running lights	Fuel-fired parking heater and fue
	LED tail light clusters	Gooseneck lamp (LED) for loft be
Wheels	Side and curtain airbags for driver and front passenger, curtain	Interior blackout system: hooded
	airbags for the outer seats in the back and front centre airbag	magnetic curtains for front side v
16" "Syrakus" alloy wheels 6.5	Speed limiter and "Intelligent Speed Assist"	and sliding doors, stowage bags l
16-inch disc brake front and rear	Sun visors with mirror, illuminated, ticket holder on the driver's side,	Roof top bed 2,050mm x 1, 140m
Standard suspension and shock absorption	with airbag label on the sun visor and B-pillar	Technical box with additional bat
Tool kit and Tyre Mobility Set (in the luggage compartment)	Swerve support and turn-off assist	Ventilation grilles for driver and p
	Tyre Pressure Monitoring System	

Windshield wiper intermittent control, 4 stages, for windshield

wipers with rain sensor

	2 USB-C ports at the front, 4 USB-C charging ports in the passenger compartment (45 watt)
ort	8 loudspeakers (passive)
ol	App-Connect including App-Connect Wireless for Apple CarPlay™ and Android Auto™
	Digital Cockpit Pro
	Radio "Ready 2 Discover" with 25.4 cm (10-inch) colour touch screen incl. Streaming & Internet and DAB+
	Camping equipment
	230-V inlet with charging feature for vehicle batteries and 230-V 3 pin socket in the interior
in	Camper control unit (in the right C-pillar)
	Camping table (underneath the bed extension) and 2 folding chairs (in the tailgate)
	Drawer compartments underneath the exterior seats in the passenger compartment and 2 waste containers
	Folding lower bed 1,980mm x 1,330mm
	Fold-out mini-kitchen in the rear with 1-burner gas cooker
	Fuel-fired parking heater and fuel-powered auxiliary heater
	Gooseneck lamp (LED) for loft bed
n	Interior blackout system: hooded curtain for windshield, magnetic curtains for front side windows, roller blinds for tailgate
	and sliding doors, stowage bags between C- and D-pillar
s side,	Roof top bed 2,050mm x 1, 140mm
	Technical box with additional battery and 230-V outlet

chnical box with additional battery and 230-V outlet

ntilation grilles for driver and passenger windows

#### California Coast (in addition to Beach Camper)

#### California Ocean (in addition to Coast)

Black gloss painted trim between the headlights with two

Sliding door, left and right side, with power latching system

Electrohydraulic pop-up roof, with 3 windows and 1 front opening,

#### Interior features

2 single rear passenger seats with integral seat belt and sleeping mat Climatronic 3-zone air conditioning system Drawer compartments underneath the exterior seats in the passenger compartment and 2 waste containers Height-adjustable swivel seats for driver and front passenger, with armrests (both sides), lumbar support (power adjustment), drawer compartment, without folding table at the back "Scale Light Grey" decorative inserts Two-tone fabric seat covers in "Ribella" design

#### Camping equipment

2nd and 3rd additional battery with LV voltage converter Folding lower bed 1,980mm x 1,060mm Interior blackout system: thermo mats for cab, roller blinds for tailgate and sliding doors, stowage bag between right C- and D-pillar Kitchenette with versatile folding table and 230-V socket, in Platin Sandwick (upper cupboard) and Platin Raven (lower cupboard)

Roof top bed 2,050mm x 1,140mm

#### 17" "Dundrod" alloy wheels, in silver

Wheels

Driver assistance and safety features
Central locking system with the "Keyless Start" and "Keyless Entry",
with SAFELOCK
Front and rear parking sensors with park assist
Heated front windscreen
Rear view camera

#### Interior features

Exterior features

bellow in Basalt Grey

Power latching tailgate

Tailgate with power latching system

chrome trims

Ambient interior lighting "Dark Silver Brushed" decorative inserts Interior lighting in the pop-up roof, tailgate and at the kitchen cupboard Kitchenette with versatile folding table, 230-V socket and roof storage compartment, in Frizo Sandwick (upper cupboard) and Platin Raven (lower cupboard) Seat heater for seats in cab, left and right, separately controllable Textile floor mats in the cab Two-tone fabric seat covers in "Mélange" design, with California lettering Wood-look floor covering

#### Wheels

18" "Toshima" Alloy wheels, in silver

#### Driver assistance and safety features

Advanced high beam control

Driving mode selection

Dynamix headlight range control, with cornering light

Heated leather-covered multifunction steering wheel with paddles


IQ. Light LED matrix headlights Travel Assist

#### Infotainment

Discover Pro navigation system with 25.4 cm (10-inch) colour touch screen incl. Streaming & Internet and DAB+

### Alloy wheels

- 01 'Syrakus' alloy wheels 6½J x 16. In Silver with 215/65 R16 tyres. | B |
- 02 'Dundrod' alloy wheels 6½J x 17. In Silver with 235/55 R17 tyres. | C |
- 03 'Dundrod' alloy wheels 6½ x 17. In Black with diamond-turned surface. 235/55 R17 tyres. | C |
- 04 'Toshima' alloy wheels 7½ J x 18. In Silver with 235/50 R18 tyres. | 0 |
- 05 'Toshima' alloy wheels 7½J x 18. In Gloss Black with 235/50 R18 tyres. | 0 |
- 06 'Halmstadt' alloy wheels 8J x 19. In Black with 245/45 R19 tyres. 0







Standard Optional at extra cost  $\mid$   $B \mid$  Beach  $\mid$   $C \mid$  Coast  $\mid$   $O \mid$  Ocean

Detailed information regarding tyre efficiency labelling and technical specifications on all potential tyre fitments can be found by visiting the Volkswagen Commercial Vehicles online car configurator at www.volkswagenvans.ie/en/configurator.html

### Paintwork

The paint finish options – 10 exterior colours and 3 two-tone combinations, roof in body colour or contrasting black available.

Single-colour paint finishes



Candy White



Medium Blue Metallic

Single-colour paint finishes, roof in Deep Black Pearl Effect



Candy White



**Medium Blue Metallic** 



Monosilver Metallic



Indium Grey Metallic



Deep Black Pearl Effect



Monosilver Metallic



Fortana Red Metallic



Indium Grey Metallic



Copper Bronze Metallic



Fortana Red Metallic

### **Paintwork** (continued)

Single-colour paint finishes, roof in Deep Black Pearl Effect



Energetic Orange Metallic



**Starlight Blue Metallic** 



**Pure Grey** 

Two-tone paint finishe



Monosilver Metallic/Energetic Orange Metallic



Candy White/Starlight Blue Metallic



Deep Black Pearl Effect/Fortana Red Metallic

Two-tone paint finishes, roof in Deep Black Pearl Effect



Monosilver Metallic/Energetic Orange Metallic



Candy White/Starlight Blue Metallic

Two-tone paint finishes may experience slightly longer delivery times

### Roof paint and bellows

Exterior paintwork	Roof paint Pr-		Bellow options		
Solid paint finishes					
	Deep Black Pearl Effect	B42T			
Candy White	Candy White	B4B4	Toffee Brown, Glacier Blue, Basalt Grey		
Pure Grey	Deep Black Pearl Effect	J22T	Toffee Brown, Glacier Blue, Basalt Grey		
Metallic paint finishes					
	Deep Black Pearl Effect	K92T			
Monosilver Metallic	Monosilver Metallic	K9K9	Toffee Brown, Glacier Blue, Basalt Grey		
	Deep Black Pearl Effect	192T			
Fortana Red Metallic	Fortana Red Metallic	1919	Toffee Brown, Glacier Blue, Basalt Grey		
	Deep Black Pearl Effect	Y52T			
Medium Blue Metallic	Medium Blue Metallic	Y5Y5	Toffee Brown, Glacier Blue, Basalt Grey		
Indium Croy Matallia	Deep Black Pearl Effect	X32T	Toffee Drown, Classer Dive, Decelt Crow		
Indium Grey Metallic	Indium Grey Metallic	X3X3	Toffee Brown, Glacier Blue, Basalt Grey		
Copper Bronze Metallic	Deep Black Pearl Effect	5A2T	Toffee Brown, Glacier Blue, Basalt Grey		
Energetic Orange Metallic	Deep Black Pearl Effect	4M2T	Toffee Brown, Glacier Blue, Basalt Grey		
Starlight Blue Metallic	Deep Black Pearl Effect	3S2T	Toffee Brown, Glacier Blue, Basalt Grey		

#### Two-tone paint finished

Monosilver Metallic/	Deep Black Pearl Effect	9214	Toffee Brown Bacelt Crow
Energetic Orange Metallic	Monosilver Metallic	9216	Toffee Brown, Basalt Grey
Candy White/	Candy White	9530	Classier Plue, Pasalt Croy
Starlight Blue Metallic	Deep Black Pearl Effect	9015	Glacier Blue, Basalt Grey
Deep Black Pearl Effect/ Fortana Red Metallic	Deep Black Pearl Effect	9336	Basalt Grey

#### Bellows

Manual pop-up roof, bellow in Basalt Grey (standard equipment)

Electro-hydraulic pop-up roof, bellow in Toffee Brown, Glacier Blue or Basalt Grey available



### California seat covers

The new California seat cover "Mélange"



\* High-quality seat fabric made from recycled polyester.

#### **Decorative** inserts

Decorative inserts for California Coast\*



Decorative inserts for California Ocean

### Fuel consumption, performance and emissions

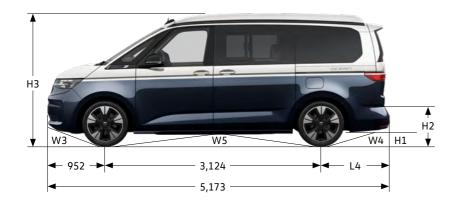
Engine/transmission	RDE2 Compliant	Combined CO <sup>2</sup> emissions, g/km <sub>1</sub> , Max. (worst case) Combined CO <sup>2</sup> emissions, g/km <sup>1</sup> , Min. (best case)	Combined fuel consumption km/l <sup>1</sup> , Min. (worst case) Combined fuel consumption km/l <sup>1</sup> , Max. (best case)	Combined fuel consumption (ltr/100km) <sup>1</sup> , Max. (worst case) Combined fuel consumption (ltr/100km) <sup>1</sup> , Min. (best case)	Acceleration, seconds 0 - 100 km/h	Top speed, km/h (where law permits)
California Beach Camper						
150PS 2.0 TDI 7-Speed DSG	Yes	180 - 177	17.5 - 17.9	6.9 - 6.7	12.4	188
California Coast						
150PS 2.0 TDI 7-Speed DSG	Yes	182 - 180	17.3 - 17.6	7.0 - 6.8	12.6	188
California Ocean						
150PS 2.0 TDI 7-Speed DSG	Yes	182 - 180	17.3 - 17.6	7.0 - 6.8	12.6	188

1 Figures shown are for comparability purposes; only compare fuel consumption and CO<sub>2</sub> figures with other vehicles tested to the same technical procedures. These figures may not reflect real life driving results, which will depend upon a number of factors including the accessories fitted (post-registration), variations in weather, driving styles and vehicle load. Data correct at 15/11/2024. Figures quoted are for a range of configurations (including non-Irish) and are subject to change due to ongoing approvals/changes. Please consult your authorised Volkswagen Van Centre for further information.

RDE2 refers to Real Driving Emissions Step 2.

### **Dimensions**

		California
H1	Ground clearance (with lowered chassis) – mm	152 (132)
H2	Load sill over stationary level (with lowered chassis) – mm	583 (563)
Н3	Vehicle height (with lowered chassis) – mm	1,972
L4	Overhang – mm	1,097
W1	Width – mm	1,941
W2	Width including mirrors – mm	2,252
W3/W4	Approach and departure angle, front/rear – degrees	18.0/13.2 (16.1/13.1)
W5	Ramp angle (with lowered chassis) – degrees	11.8 (10.8)
	Vehicle length with trailer hitch – mm	5,276
	Side sliding doors, width (with electric sliding door) x height – mm	931 (900) × 1,173
	Tailgate, width x height – mm	1,312 x 1,169
	Minimum turning circle, approx. – m	12.1





\* Interior dimensions demonstrated on Beach Camper trim.

### Weights

Gross vehicle weight, kg	Axle load limit, front/rear, kg	Trailer weight braked 12%/unbraked, kg	Gross train weight, kg	Unladen weight <sup>1</sup> , kg	Payload <sup>2</sup> , kg
2,850	1,510 / 1,450	2,000 / 750	4,850	2,353	497
2,850	1,510 / 1,450	2,000 / 750	4,850	2,417	433
2,850	1,510 / 1,450	2,000 / 750	4,850	2,437	413
	2,850	Gross vehicle weight, kg         front/rear, kg           2,850         1,510 / 1,450           2,850         1,510 / 1,450	Gross vehicle weight, kg         front/rear, kg         12%/unbraked, kg           2,850         1,510 / 1,450         2,000 / 750           2,850         1,510 / 1,450         2,000 / 750	Gross vehicle weight, kg         front/rear, kg         12%/unbraked, kg         Gross train weight, kg           2,850         1,510 / 1,450         2,000 / 750         4,850           2,850         1,510 / 1,450         2,000 / 750         4,850	Gross vehicle weight, kg         front/rear, kg         12%/unbraked, kg         Gross train weight, kg         Unladen weight <sup>1</sup> , kg           2,850         1,510 / 1,450         2,000 / 750         4,850         2,353           2,850         1,510 / 1,450         2,000 / 750         4,850         2,417

Unladen weight includes approximately 90% fuel load and 75kg for driver.
 Payload = gross vehicle weight minus unladen weight. Quoted weights are for vehicles with standard specification. Unladen weight and payload may be influenced by trimline, factory options and Van Centre fitted accessories. Roof load limit: 100kg (with two roof carriers) or 150kg (with at least four roof carriers). Trailer nose weight: 80kg.

### **Options**

Paint	PR Code
Solid. Candy White (B4B4).	As shown
Solid. Pure Grey Deep Black Pearl (J22T), Candy White Deep Black Pearl (B42T).	As shown
Metallic. Fortana Red (1919), Mono Silver (K9K9), Indium Grey (X3X3), Florida Beach Blue (Y5Y5), Deep Black Pearlescent (2T2T).	As shown
Metallic with black roof. Reflex Silver (8E2T), Starlight Blue (3S2T), Copper Bronze (5A2T), Energetic Orange (4M2T), Indium Grey (X32T), Mono Silver (K92T), Florida Beach Blue (Y52T), Fortana Red (I92T).	As shown
<b>Two-tone paint, upper/lower.</b> Candy White/Starlight Blue (9530), Mono Silver/Energetic Orange (9216), Deep Black Pearlescent/Fortana Red (9336).	As shown
Two tone paint with black roof, upper/lower. Candy White/Starlight Blue (9015), Mono Silver/Energetic Orange (9214).	As shown

#### Interior

<b>Roof Bellows - Toffee brown.</b> Pop-up roof electrohydraulically operated, with 3 windows and a front opening, bellows in BROWN. Incl. roof bed with spring plates, USB socket, LED lighting and child safety net in alternative bellows colour.	JI5
<b>Roof Bellows- Glacier Blue.</b> Pop-up roof electro-hydraulically operated, with 3 windows and a front opening, bellows in BLUE. Incl. roof bed with spring plates, USB socket, LED lighting and child safety net in alternative bellows colour.	J 4
Ambient interior lighting. Ambient lighting on the tailgate and ambient lighting in 30 colours.	QQ3
Bi-Volour seat trim covers in fabric "Bright Dots". Bi-colour seat covers in fabric, design "Bright Dots".	NOA
'Ribella' cloth seat upholstery. Bi-colour seat covers in fabric.	NOB
'Mélange' cloth seat upholstery. Bi-colour seat covers in fabric.	NOD
Seat trim covers in ArtVelours. Bi-colour seat covers, seat centre panels in micro-fleece "ArtVelours", seat bolsters in smooth leather look.	N2S

• Standard – Not available O At no extra cost

Where additional equipment is required by chosen options, this will be at additional cost. See the relevant option for recommended pricing or consult your local authorised Van Centre. Some options may not be compatible with other options. To check the availability of your chosen options, please use our configurator or consult your local authorised Van Centre.

### **Options** (continued)

Comfort and Convenience	
Climatronic 3-zone air conditioning system.	9AH
Heated front seats. Seat heating for both seats in the driver's cab, left and right separately adjustable.	4A3
Adaptive Chassis Control DCC with standard chassis. Driving Profile Selection for DCC.	210
<b>Camper interior lighting concept.</b> Camper interior lighting concept with lighting in the pop-up roof, tailgate, ambient lighting in the kitchen at Coast/Ocean on the kitchen cupboard and apron lighting on the sliding door entry.	901
Power sliding doors, left and right.	PT1
Sliding doors including power latching, left and right.	ZTO
Power sliding doors, left and right with Easy Open.	PT2
Tailgate with power latching. Tailgate with window aperature and power latching.	ZEA
Velour floor mats in cab.	OTC
Carpet mats in front and rear. Textile floor mats in the driver's cab and passenger compartment - Passenger compartment inlay carpet.	OTD
Information & Technology	
Navigation system "Discover Pro". Discover Pro Navigation System with 10" display.	7UY
Wireless mobile phone charger.	9IJ

• Standard – Not available O At no extra cost

Where additional equipment is required by chosen options, this will be at additional cost. See the relevant option for recommended pricing or consult your local authorised Van Centre. Some options may not be compatible with other options. To check the availability of your chosen options, please use our configurator or consult your local authorised Van Centre.

### **Options** (continued)

Safety & Security	PR Code
Retractable tow bar, with electric release. Foldable hitch, with electric release.	1M6
Trailer hitch with trailer maneuvering system Trailer Assist and Park Assist. Contains 7X5 Park assist with front and rear parking sensors, KA2 Rear view camera, 1M9 Trailer hitch, mechanically swivelling and electrically releasable with trailer maneuvering system.	Z2Q
4 remote control folding keys.	8QM
Basic Parking Package. Park Assist with front and rear parking sensors.	P2F
Keyless Advanced. Central locking with keyless locking and starting system "Keyless Advanced" with safe lock.	4K6
Rear View Camera.	KA2
Advanced Parking Package. Contains 7X5 park assist with front and rear parking sensors, KA6 With front and rear view camera system and two side cameras.	P2G
Advanced Assistance Package. Contains 8T3 Adaptive cruise control, GW2 Car2X variant, 79H lane change assist, 6I6 Travel assist.	Z20

#### Exterior

Chrome strips on side and rear.	QJ1
Sliding window in front with fly screen and fixed window in rear in load passengera compartment left. Contains QC1 Privacy glass (65% tint), 4FJ Sliding window with fly screen in passenger compartment left, 4JJ Sliding window with fly screen passenger compartment right.	Z8C
Heated windscreen. Front window in laminated safety glass, heat- and noise-insulating, heatable.	4GX
Mud flaps. Front and rear mud flaps.	6N2

• Standard – Not available O At no extra cost

Where additional equipment is required by chosen options, this will be at additional cost. See the relevant option for recommended pricing or consult your local authorised Van Centre. Some options may not be compatible with other options. To check the availability of your chosen options, please use our configurator or consult your local authorised Van Centre.

### **Options** (continued)

Wheels & Tyres	PR Code
17" "Dundrod" Alloy wheels 6.5 J x 17, in silver.	ZOC
17" "Dundrod" light-alloy wheels 6.5 J x 17, in black, black diamond turned finish.	ZOD
18" "Toshima" 7.5J x 18 alloy wheels, glossy black.	ZOH
19" "Halmstadt" 8J x 19 light-alloy wheels, in black, high-sheen finish.	ZOG
All season tyres 235/55 R17 103H xl.	H3G
All season tyres 235/50 R18 101H xl.	J61
Light-alloy spare wheel.	1G3

#### Camper

Auxiliary heater. Auxiliary heater for windscreen de-icing and heating/ventilation of the cab with radio remote control.	7VL
Auxillary pre-heater.	9M5
<b>Camper parking heater for continuous operation and parking heater for windscreen de-icing with radio remote control.</b> The camper heater can be operated via the camper unit, the California on Tour app or the infotainment system. The parking heater for windscreen de-icing is also used to heat and ventilate the vehicle interior.	7VH
Cupboards in 'Graphite Grey' slate-effect. Ocean kitchen with outdoor folding table for cooking and roof storage box.	5
Black rail on both sides - without awning.	NF3
Black awning on right side.	NF1

• Standard – Not available O At no extra cost

Where additional equipment is required by chosen options, this will be at additional cost. See the relevant option for recommended pricing or consult your local authorised Van Centre. Some options may not be compatible with other options. To check the availability of your chosen options, please use our configurator or consult your local authorised Van Centre.

## The all-new California

This brochure supersedes all previous publications. Issue: 15th November 2024 / 1.1 www.volkswagenvans.ie

Please note: Screen technology does not allow exact reproduction of the paint and upholstery colours. Some of the vehicles shown are European specification and may be fitted with optional equipment or accessories that are available at extra cost, or do not reflect current specification. All data and specifications are in accordance with information available at the time of publication and are subject to change without notice. Vehicles not currently in Irish stock and customer order vehicles may take a number of weeks for delivery. Certain combinations of vehicle specifications and factory-fitted options are not compatible and therefore all orders received are subject to confirmation. Models, factory fitted-options and paint and upholstery options are subject to availability. Please check details and availability with an authorised Volkswagen Van Centre at the time of ordering.